WEBINAR REPORT

Event Name: DATA ANALYTICS

Date of the Event: 04TH of September 2023

Duration of the Event: 1 Day Seminar

Resource Person:

MR. SAURABH RANJAN AI Researcher, IIIT Bhagalpur

Mode of the Event: Online

Name of the Program Coordinator Prof. Amit Kumar Pradhan, Assistant Professor, CSE Department

Objective of the Program:

1 Day Webinar on DATA ANALYTICS provides many opportunities to interact with your peers and form new connections. While organizing any Seminar or Webinar, students stumble upon new people and build their strong networks. Most of these activities are group-oriented due to which students get to know about people from different cultural backgrounds and interests. These healthy interactions not only enhance the interpersonal communication skills of students but also prepare them for the real world.

These events and activities are most exciting part of any University campus life in the University like, Sandip University, Sijoul, Madhubani Bihar. It provides a platform for young brains to showcase their innovative ideas and compete with their peers. Involving ourselves in these activities will fresh our minds and reduce all our pressure.

Outline of the Program: To make Our Student familiar with DATA ANALYTICS. The interaction between the student and the Resource Person was very good as he clear all the doubts of the students.

DATE 04.09.2023

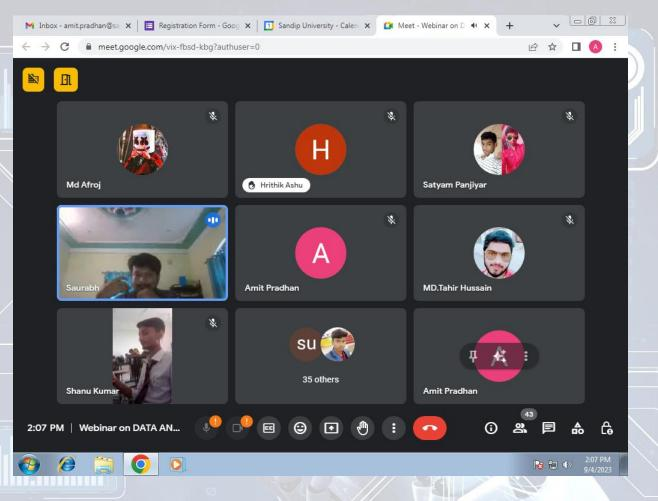
1. Our Resource person was Mr. Saurabh Ranjan, AI Researcher, IIIT Bhagalpur.



2. A Flyer was prepared by Prof. Amit Kumar Pradhan along with QR Code for the webinar Link.



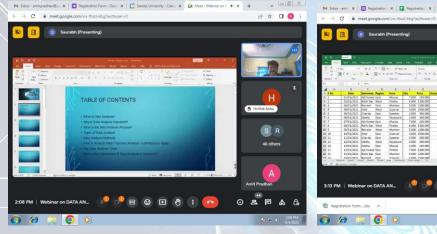
3. Webinar Starts at 2:00 pm Sharp.



4. There was a link and Scanner created by Prof. Amit Kumar Pradhan

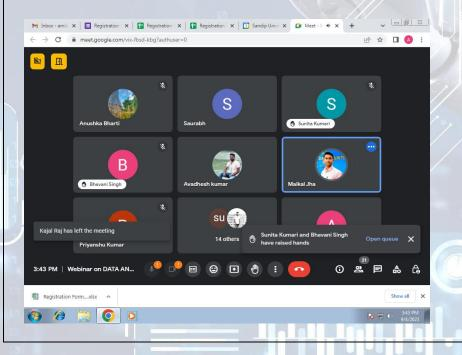


5. Mr. Saurabh Ranjan explains the Topic with ease and in a Understandable manner so that every student will understand.



					(m	
•	Land Mr. +	and a second	and they			
-						
A 1	de	6- Preside Louis	-) (K 15 19	Emm - I . Ay		S
		the state of the s	to a Cardious Tomata Of	States - E South East		
4.1		Martes d horizonte	To the second se	Cit. Bills		
	1			101	Sau Sau	rabh
E No.	B C D Data Salarman Region	F F G	H I	f ().	M -	
No	OL/05/2021 Aut Kumar East	Movise 7.000 210.000	1470.000			
2	00/03/2021 Roht Day West	Printer 6.000 2100.000	12502.000			
	03/03/2021 Ramach East	Manhar 5.000 1200.000	6000.000			D D
-	04/01/2021 Minit West	Scanter 4.000 1500.000	6000.000			
	05/01/2021 Dandy East	Scenter 1.000 300.000	200.000			
	06/01/2021 Saldru East	Keyboard 2,000 160,000	180.000			
	07/01/2021 Aut Kumar East	Mause 7,000 210,000	1470.000			28 others
	06/01/3021 Rohit Das West	Printer 6.000 2100.000	13600.000			
	00/01/2021 Ramesh West	Master 5 000 1200 000	5000.000			
0	30/02/2021 Arrest East	Scenter 4.000 1500.000	6000.000			
3	31/08/2021 Chando East	Speaker 3.000 300.000	900.000			
2	12/01/2021 Siddru West	Keybpard 2,000 190,000	380.000			
3	15/02/2021 Satehu East	Mouse 2,000 210,000	420.000			
4	14/01/2021 Ait Kumar East	Printer 7.000 2300.000	14700.000			
5.	15/01/2021 Rohr Day East	Monitor 6.000 1200.000	7200.000	_		
	10011/2021 Barnash East	Scenter 5 000 1500 000	7500.000	No. of the second second		
16	obati Short Steers (Short) Saysa	Cats (Janmault (Paur tables) (2)	(e)	AMAN KU	JMAR RATHAUR and S	iunita Open queue 🗙
- 194						
- 194	second, marger		Antip Miller Constitute and	Kumari h	ave raised hands	Open queue

Webinar lasts for almost 2 Hours and was ended by 4 pm.



6.

- 7. At last Vote of thanks was delivered by Prof. Amit Kumar Pradhan.
- 8. There were total 124 students who attend this Webinar.
- OUTCOME Outcome of this webinar was that the Students become familiar to Data Analytics and they learns a lot of things regarding DA , such as-

- a. What is Data Analysis?
- b. Why is Data Analysis Important?
- c. What is the Data Analysis Process?
- d. Types of Data Analysis.
- e. Data Analysis Method.
- f. How to analyze Data? Top Data Analysis Techniques to apply.
- g. Top Data Analysis Tools.

Thank You